

TOTAL SOLUTIONS PROVIDER OF GLUING & INSPECTION SYSTEMS TO THE

CORRUGATED INDUSTRY



CONTROLS

ONE-VIEW



- Available in 10" and 22" screen dimensions
- Acts as central display for multiple MCP-4J, MCP-8 and/or MCP-8i units for flexo-folder-gluer and multi-point gluer applications for up to 48 valves
- Supports contact and non-contact applications
- Supports multiple sensors for flexo-folder-gluer applications as well as multi-point gluer applications
- Familiar ClearVision gluing interface and easy connectivity
- Job storage up to 1000 jobs
- OEM communication
- Simple glue station configurability
- Right- and left-hand machine screen configurations
- New sensor screens with glue, flap length and barcode inspection as well as sensor signal diagnostics

MCP-8/MCP-8I



- Use with 10" and 22" OneView screens or connect one or more to any ClearVision system to display gluing screens on the 'gluer' tab of the ClearVision system
- Pneumatic and electronic pressure control outputs
- 8 valves, 8 scanners (MCP-8) or 4 valves, 4 scanners, 3 sensors (MCP-8i)
- Supports contact and non-contact gluing stations
- Jam preventer (4 or 8 Channel)
- Job storage (100)
- Batch count

- Auto-configuring voltage 90-240VAC
- Internal/external pressure control
- Inch/Metric
- 4.5" color touch-screen
- Backup/restore to/from external media
- OEM communication
- Scanner lockout
- Auto-glue mode
- Pulse-purge
- Stitched patterns and jog on restart

In addition to the above features, the MCP-8I includes:

- 4-valves, 3-inspection sensors, 1 marking valve
- Supports CGS-40 and CGS-40S as well as AS-304 glue inspection sensors and laser barcode readers
- Scanner lockout
- Drives pneumatic rotary and linear ejectors
- MCP-8/8I units supplied with OneView screens will have the front panel screen and keypad replaced with a blank cover plate

VCX/OT-120



- Up to 16 channels in modules of 4 in any combination of sensors and valves
- Compatible with all glue station types
- Jam preventer (up to 16 channels)
- Auto-configuring voltage 90-240VAC
- Internal pressure control (up to 4)
- External pressure control (up to 4)
- Easily recognized icon-based access to gluing inspection

- Job storage (1000)
- Inch/metric
- 12" Remote-mount color touchscreen
- Data sharing with BoxChek 7
- OEM communication
- Auto-glue mode
- Pulse-purge
- Stitched patterns and jog on restart
- The VCX base can fire up 16 valve per unit and 2 VCX base units can be connected to an OT-120

MCP-4J



- Use with 10" and 22" OneView screens or connect one or more to any ClearVision system to display gluing screens on the 'gluer' tab of the ClearVision system
- 4-Valves, 4-Scanners
- Compatible with all glue station types except non-contact stations
- Jam preventer (4 channel)
- Auto-configuring voltage 90-240VAC

- Internal/external pressure control
- Job storage (100)
- Inch/metric
- LED display plus push-button overlay
- USB port for system backups and software updates.
- Batch count
- Displays gluer screen on any ClearVision system
- Auto-glue mode

MCP-12/0T-12



- 4-Channel gluing and inspection
- Compatible with contact glue stations
- 4-Channels Jam
- 115VAC or 230VAC
- 6" remote-mount color touch-screen
- Internal pressure control

- Inch/metric
- Easily recognized icon-based access to gluing inspection
- USB port for software updates
- Alarm/relay outputs
- OEM communication (RS-232 only)
- Auto-glue mode

CONTACT GLUE STATIONS

BOARDRUNNER™


The BoardRunner contact gluing station features a quick change option for top-down or bottom-up gluing. It is also equipped with a high performance, high speed all electric model 900 series valve. The impact resistant carbide plunger tip and engineered ceramic seat of the 900 valve leads the industry in durability with over 250 million cycles before major maintenance is required.



BoardRunner can be easily switched from top-down/ bottom-up for inside or outside glue joints

- Adjustable gap
- Adjustable weight relief air pressure
- Accepts applicator heads for glue patterns up to 2.5" wide (64mm) in jumbo format or in dual jumbo format up to 6" wide (150mm)
- Patented floating head design offers proper contact without impeding product flow
- Available as jumbo & dual-valve jumbo
- Integrated photo-eye





COMBI-STATION™

- 366 pneumatic glue valve (24V or 12V)
- Valves can be quickly replaced with quick-on modules
- Station can run bottom-up and top-down
- Adjustable spring pressure
- Available as jumbo



V-75/VO-700


- 366 pneumatic glue valve (24V or 12V)
- Adjustable spring pressure
- Accepts applicator heads for glue patterns up to 1.75" wide (45mm) or 3.75" wide (95mm) in jumbo format
- Available as jumbo
- Must be rebuilt for top-down/bottom-up contact glue station



NON-CONTACT GLUE STATIONS

3NCR™/4NCR™

The 3NCR Tri-Valve glue station eliminates the need to invest in gluing equipment for both sides of the machine. Engineered for maximum versatility, the 3NCR non-contact reversible station can quickly and easily be set bottom-up or top-down. The reversible feature allows the station to run for either inside or outside glue boxes with only the pull of a ring.




- 524 electric high-speed glue valves (up to 4)
- Quick reversing with two easy-hold levers
- Low restriction nozzles
- Tip sealer for top-down/bottom-up
- Adjustable product guides
- Adjustable delay to park glue station
- Can run in auto-glue mode on tab side
- Supports stitch and jog modes
- Staggered starts and glue lengths to match tab angles
- Tip sealer pad requires no liquid



3NCR can be easily switched from top-down/ bottom-up

3NCTM/4NCTM

- Can run in auto-glue mode
- Supports stitch and jog modes
- Tip sealer technology for valves
- Low restriction nozzles
- 524 electric glue valves (up to 4)
- Supports 3 beads on 1/4" centers 3/4 wide pattern or 19mm wide pattern
- Staggered glue lengths and pattern starts to match tab angles
- Adjustable product guides



WATCH VIDEO CONTACT & NON-CONTACT GLUING STATIONS





PUMPING SYSTEMS & BALANCING REGULATORS

DD-1

- Trusted reliability of a 1:1 diaphragm pump
- Electronic shifting
- New intelligent glue level control, SLOW MODE, and pump stroke counting features
- High flow rate
- Suction from totes, drums, and pails
- 1/2 NPT and 1/2 BSPP inlet/outlet fittings
- 24VAC source from Valco Melton controls or optional transformer box
- Wall mount, lid mount, or drum mount



EPP-9

- High flow-rate 9:1 piston pump
- Low glue level detection with optional probe
- Electronic reversing
- Intelligent SLOW MODE feature prevents high cycle rates that occur during priming or when adhesive supply is blocked or depleted (dry cycling)
- Available as single-acting
- Advanced seal technology for 4 times the life of previous piston pumps
- 24V power supply are available 115/230VAC transformer
- Easy to clean and install
- In excess of 50 bar available glue pressure



NEW

- Integrated pressure transducer available
- Easy-connect level probe on MCP-4J and MCP-8 ranges of controls
- Optional over/under pressure warning

PFRM-6

- Complete assembled package, 14:1 pump, filter, 6:1 balancing regulator, 4-port manifold
- Shaft/seal cartridge for fast and simple repair
- Drum mount, wall mount, and pail mount options



1:1, 3:1, 6:1 BALANCING REGULATOR

- Pressure balancing regulator relieves excessive pressure that occurs during high speed stops
- Ultra-precise and fast pressure control
- No shaft seals
- Easy rebuild
- Various ratios for specific application demands
- Rolling diaphragm design for frictionless movement

832 1:1 REGULATOR

- Stainless steel construction
- Air-piloted
- Easy manual adjust

CENTRAL GLUING SYSTEMS

- Pre-assembled, Dual Suction and pump system to supply an entire plant with 7 bar (100psi) glue pressure at each converting machine
- Makes use of two reliable, electronic-shifting DD-1 pumps in a redundant system to guarantee constant glue pressure
- Combine with low-level detection to have audible and visual alarm of empty glue container
- Ball valves on suction and output sides to select supply pump
- Large-scale filtration with air purge valve on each pump
- Suction kit with quick-coupling disconnect from container
- Match with appropriately-sized piping in ceiling and drops to each machine







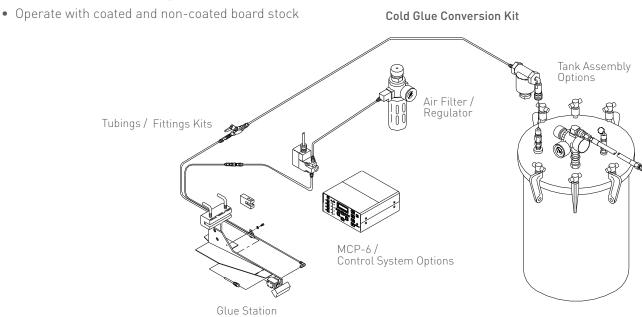


TAPER/STITCHER CONVERSION KITS

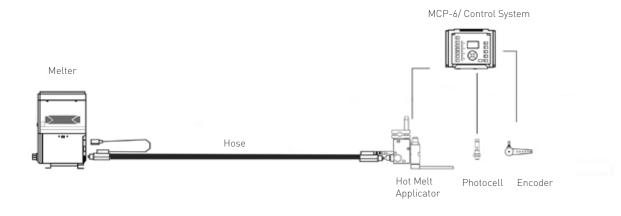
HOT OR COLD GLUING PACKAGE

Valco Melton offers hot melt and cold glue taper or stitcher conversion kits for General and Universal Tapers. These kits add flexibility and cut costs by enabling you to glue a manufacturer's glue tab style box rather than tape or stitches. The components of the kits include brackets, applicator valves & heads, a pressurized glue source (melt tank with pump for hot melt systems), and solenoid-operated air valve that ties into the existing limit switch for the taping mechanism.

- Eliminate costly tape and stitches, associated storage, and handling problems
- Increase belt speed for more production
- Improve quality with stronger bonds



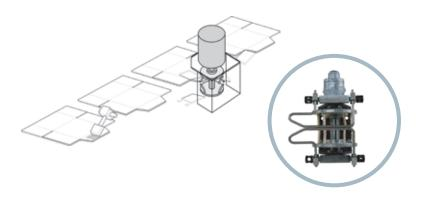
Hot Melt Conversion Kit



TAB TRIM REMOVERS

TR500M

- Eliminate scrap issues such as false system starts and unglued boxes
- Total weight: (8.8 lbs) 4kg
- Electric or Pneumatic versions available





TR500ME ELECTRIC TRIM REMOVAL SYSTEM

- Eliminate tab trim and scrap
- Automatically speeds up when it detects products running on the machine
- Mounting bracket package included
- Two high-speed, 4000 rpm motors
- Long lasting high-wear laminated blade sets
- Includes mounting hardware, lightweight aluminum extrusion

WATCH VIDEO TR500ME TRIM REMOVER





E-COMMERCE PACKAGING SYSTEM

SEALTAKTM

The deferred seal system for cartons and boxes, Sealtak $^{\text{TM}}$ completely replaces the not so user-friendly transfer tape method.

- Increases the line speed, reducing the number of roll change stoppages compared to transfer tape
- Reduces material costs, avoiding the use of expensive transfer tape
- Produces a stronger bond by applyting uniform adhesive pattern onto the substrate
- Easier peel and seal feature by leaving a section of silicone paper free from glue
- Silicone tape unwind can be integrated in machine our mounted remotely and can accept both pancake rolls and bobbin rolls

The SealTak system dispenses pressure sensitive hot melt adhesive to the substrate, then places a silicon release liner with offset over the glue to create peel and seal products.



Tear tape unwinder can be mounted in the machine or remotely, outside of the machine.

IN-LINE CROSS GLUING

Valco Melton offers a gluing system consisting of a bank of non-contact valves that apply glue dots. Easy to integrate into machine, this solution avoids the need to run the product again for the second gluing application or the need for a 90-degree turning attachment on your folder-gluer.





WATCH VIDEO SEALTAK™ TECHNOLOGY



VISION INSPECTION SYSTEMS

HOW IT WORKS

Work with your glue system and ClearVision inspection cameras with one screen using BoxChek7 inspection software. BoxChek7 brings users complete information on production line performance in real time. The screen simultaneously displays live images, job statistics, defect images and historical defects to facilitate analysis.

BENEFITS & GAINS

- Detect and identify defective gluing (hot melt or cold glue), folding, barcodes, print registration, corrugator scores, as well as issues with sheets such as skew
- Minimize configuration times on multi-point gluers with the system's ability to learn the position of the cameras and sensors
- Streamline support sessions using the online chat window
- Intuitive interface that displays real time images and data from each of the installed systems
- Defect and performance data for all boxes stored locally in SQL database and can be easily accessed remotely with MeasurementChek
- Systems can be viewed remotely through MySystemChek

SOLUTIONS



GLUECHEK





SCORECHEK



GAPCHEK





REGCHEK



BUNDLECHEK



CODECHEK

MAKING QUALITY VISIBLE




GlueChek takes a picture of every glue pattern. The system analyzes the glue pattern to ensure that no gluing problems exist. When a gluing problem is found, GlueChek shows the defect on the screen, notifies operators by alarm, then marks the defective box and saves an image of the gluing problem. By identifying and removing all defects before shipment, box makers can now provide 100% perfectly glued boxes to their customers. Having saved a picture of every defect builds operator confidence, helps maintenance troubleshoot, checks for skewed boards, and increases customer satisfaction.

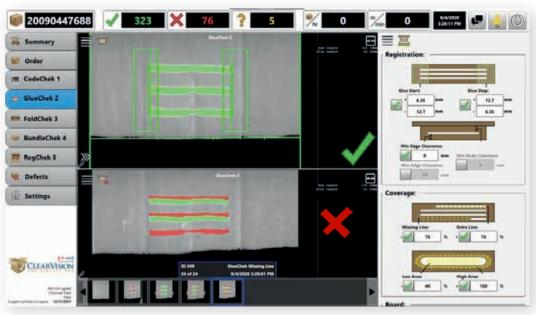
Use top-down and bottom-up cameras together for automatic "backside detection" to ensure glue is on the desired face of the sheet and not present on the opposite side. GlueChek automatically recognizes backside detection function

Faulty boxes can be detected any at incredibly high speeds. As a result, our customers can boost production speed, saving valuable time and reducing delivery times.





Double camera installation for back side inspection to detect glue residues





CodeChek eliminates customer quality problems caused by mixed copy. CodeChek system detects most types of binary and 2D barcode formats, including UPC, Code 128, QR Code and Data Matrix.



Capable of reading barcodes at high speeds up to 30 boxes/sec, and in areas up to 23 x 23 cm, it adapts to your production requirements with the ability to mount the camera bottom-up or top-down.



FoldChek takes a picture of every manufacturer's gap. It analyzes the gap for width and skew. When a problem is found, FoldChek clearly displays the defect on the screen showing what is wrong, sounds an alarm, marks the defective box, and saves an image of the defect.

Customers can now be assured that their boxes are free from folding problems and gap variation. Box makers can accurately specify gap requirements to meet customer needs and ensure only perfectly folded boxes arrive at the customer's door.



FoldChek statistics displays the folding trends, allowing machine adjustments in order to obtain the proper desired gap width.

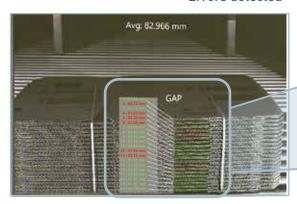



GapChek images the front and back of the entire straightened bundle and measures the lead and trail gaps directly at the box edge.

Each box is therefore measured as completed, statistics collected and marked for ejection of bundles with out-of-tolerance folds. GapChek is compatible with any conveyor type and mounted after the counter-ejector or bundle strapper to ensure easy mounting of cameras and lights.



Errors detected





Perfect bundle







Every single gap and slot is measured. Errors are instantly detected.

WATCH VIDEO

GAPCHEK INSPECTION SYSTEM





PrintChek is a full sheet inline print detection system used to inspect unwanted spots, registration (print-to-print and print-to-sheet), stripes, scratches, color, missing print, smearing, double-print/ghosting, drying, barcodes, blank measurement, board damage, delta-e color density, and skew.


Can be used on flexo folder-gluers and die-cut presses.

Defect-free boxes



Defect detected box







When any ClearVision camera identifies a defect, BundleChek receives a signal and marks the defective bundle. Then, when the bundle containing the defective box is identified by the BundleChek camera, it is immediately diverted to an alternate conveyor.

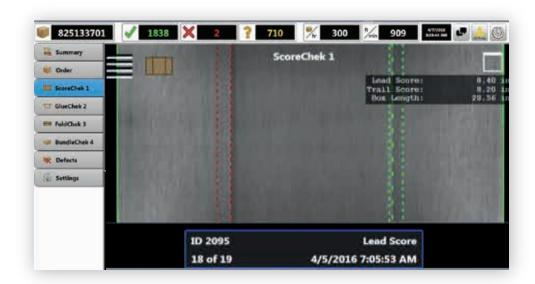
With BundleChek, manufacturers and customers alike can be sure that defective boxes are eliminated before the shipment makes it out your door.





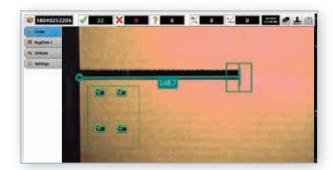



Deliver perfectly manufactured boxes to your customers by inspecting and ensuring the integrity of corrugator scorelines on your sheets using ScoreChek. Using innovative ShadowChek camera technology, ScoreChek automatically images the sheet to highlight the scorelines for analysis. Scoreline position can then be accurately verified in order to determine the blanks are being fed correctly and the scores are within tolerances.





Using high speed imaging, RegChek captures images of each and every box to measure print variation in relation to the desired value set at the beginning of the order run. Where box design allows for it, RegChek also detects variations in the print registration in relation to the board edges, as well as variations in the slot depth.





Defect-free box

Defect detected

GLOBAL SUPPORT



PREVENTIVE MAINTENANCE

- √ Valco Melton's AssurancePlus is designed to keep your gluing systems performing at the highest quality, while minimizing machine downtime.
- ✓ Ensures the availability of a trained Valco Melton service technician for a recurring scheduled date and time.
- ✓ Preventative maintenance costs 3-5 times less than reactive maintenance costs.
- ✓ Scheduled semi-annual Valco Melton technician PM visits reduce the total cost of ownership by properly training personnel, replacing wearable parts and helping to identify potential problems before they become larger problems affecting productivity and quality.



SUPPORTCHEK PLUS

- √ 24-hour remote support
- ✓ Monthly remote login and diagnostic check (with email report)
- ✓ Remote backup in case of system failure
- Access to MeasurementChek (tracks all boxes and orders run through machine)



GET SUPPORT

WWW2.VALCOMELTON.COM/SUPPORT

Valco Melton is there when you need them with global network



World Headquarters

USA, OH, Cincinnati | Tel: +1.513.874.6550 info@valcomelton.com

America Manufacturing, Sales & Service Centers

Canada, Vancouver, B.C. ClearVision Technologies Tel: +1.604.998.4012 canada@valcomelton.com

USA West Coast, CA, Petaluma GMS-Vansco

Tel: +1.707.285.3392 inquiry@gmsvansco.com

Mexico, México D.F Tel: +52.55.6278.1727 mexico@valcomelton.com

Colombia, Bogotá Tel: +57.313.421.0926 colombia@valcomelton.com

Brazil, Sao Paulo Tel: +55.11.3071.2117 brazil@valcomelton.com

Europe Manufacturing, Sales & Service Centers

Spain, Navarra, Orkoien | Tel: +34 948 321 580 spain@valcomelton.com

France, Fleurieu-sur-Saône | Tel: +33 (0) 4 75 78 13 73 france@valcomelton.com

Italy, Brescia | Tel: +39 030 2732544 italy@valcomelton.com

Italy, Brescia I ERO s.l.r | Tel: +39 030 2731503 info@ero-gluers.com

Benelux, The Netherlands | Tel: +31 252-673673 benelux@valcomelton.com

Hungary, Budapest | Tel: +36 1-214-4705 hungary@valcomelton.com

UK, England, Telford | Tel: +44 1952-677911 uk@valcomelton.com

Germany, Düsseldorf | Tel: +49.211 984 798-0 germany@valcomelton.com

Poland, Dlugoleka | Tel: +48 71 889 04 50 poland@valcomelton.com

Czech Republic, Prague czech@valcomelton.com



Asia & Middle East Manufacturing, Sales & Service Centers

Turkey, Istanbul I Tel: +90 212 327 99 71 turkey@valcomelton.com

India, Bangalore I Tel: +91.80.46553300 india@valcomelton.com

UAE, Sharjah I Tel: +971.521305960 uae@valcomelton.com

Saudi Arabia, Riyadh I Tel: +966 544659139 saudiarabia@valcomelton.com

China, Shanghai I china@valcomelton.com China, Xiamen | Tel: +86.592.591.7854

Asia Pacific Sales & Service Centers

Singapore, Singapore I Tel: +65 850 95355 singapore@valcomelton.com

Philippines, Quezon City I Tel: +63 917 535 0891 philippines@valcomelton.com

Indonesia, Jakarta I Tel: +62 811 9112872 indonesia@valcomelton.com

Vietnam, Ho Chi Minh City I Tel: +84 938 828 875 vietnam@valcomelton.com

Japan, Tokyo japan@valcomelton.com

